
My First Picture and Animal Sight Words: A Journey into Literacy for Early Learners

In the realm of early literacy, there's a magical tool that transforms children into budding readers and writers: My First Picture and Animal Sight Words. This innovative learning resource captivates young minds, igniting a love for language and paving the way for lifelong literacy success.



My First Picture and Animal Sight Words by Marianne Curley

★★★★ 4.7 out of 5

Language : English

File size : 11535 KB

Text-to-Speech : Enabled

Screen Reader : Supported

Enhanced typesetting : Enabled

Print length : 59 pages

Lending : Enabled



The Power of Sight Words: The Building Blocks of Reading

Sight words, those common words that appear frequently in texts, are the foundation of reading fluency. They account for over half of the words encountered in children's books and daily communication. Recognizing these words automatically, without sounding them out, frees up cognitive resources for comprehension and higher-level thinking.

My First Picture and Animal Sight Words introduces young learners to a carefully curated selection of essential sight words through engaging images and interactive exercises. Each page features a vibrant photograph

of an animal paired with a simple sentence that includes the target sight word. By repeatedly encountering these words in meaningful contexts, children effortlessly absorb their spellings and develop a strong sight word vocabulary.

Benefits of My First Picture and Animal Sight Words: A Bridge to Literacy

- Accelerated Reading Development: The focus on sight words enables young learners to read with greater speed and accuracy, building confidence and motivation.
- Improved Comprehension: By recognizing sight words automatically, children can allocate more attention to understanding the meaning of the text, fostering comprehension and critical thinking skills.
- Enhanced Vocabulary: The diverse animal photographs expose children to a range of new words, expanding their vocabulary and enriching their language development.
- Cognitive Stimulation: The interactive exercises, such as matching, tracing, and writing activities, stimulate cognitive skills, including memory, problem-solving, and fine motor coordination.
- Visual Literacy: The vibrant photographs provide a rich visual context for learning, enhancing visual processing and image recognition abilities.

Strategies for Effective Use: Unlocking the Potential of Sight Words

 Read Aloud Daily: Repeated exposure to sight words through reading aloud strengthens recognition and fluency.

- Practice with Games: Incorporate sight word games, such as flashcards, matching activities, and scavenger hunts, to make learning fun and engaging.
- Write and Trace: Provide opportunities for children to write and trace sight words, reinforcing their spellings and improving fine motor skills.
- Create a Word Wall: Display a prominent word wall in the classroom or home environment, providing a constant visual reference for sight words.
- Integrate into Daily Conversation: Use sight words in everyday conversations to reinforce their use in meaningful contexts.

Resources for Educators and Parents: Supporting Early Literacy Journeys

For Educators:

- Sight Words Flashcards: Create flashcards with the target sight words for classroom use and individual practice.
- Interactive Matching Games: Develop matching games that pair animal pictures with corresponding sight word sentences.
- Sight Word Readers: Provide students with simple readers that incorporate target sight words for independent reading practice.
- Word Wall Resources: Utilize online resources and printables to create a comprehensive word wall for the classroom.
- Professional Development: Attend workshops and webinars to enhance understanding of early literacy strategies and the effective use of sight words.

For Parents:

- Read Aloud at Home: Share stories and books with your child daily, emphasizing sight words as they appear.
- Play Word Games: Engage in sight word games, such as "I Spy" and "Go Fish," to make learning enjoyable.
- Incorporate Sight Words into Daily Routines: Use sight words in labels, notes, and conversations to reinforce their relevance in daily life.
- Encourage Writing and Drawing: Provide opportunities for your child to practice writing and drawing sight words, fostering their letter recognition and spelling skills.
- Utilize Online Resources: Explore websites and apps that offer interactive sight word activities and games for additional support.

My First Picture and Animal Sight Words empowers early learners, providing them with a solid foundation for literacy success. By embracing the power of sight words, educators and parents can ignite a passion for reading and writing, transforming young minds into confident and capable communicators.

In the tapestry of early literacy, My First Picture and Animal Sight Words serves as an indispensable thread, weaving together the essential elements of reading and writing. Through captivating images, interactive exercises, and a playful approach to learning, this exceptional resource empowers young learners to embark on the extraordinary journey of literacy, unlocking the boundless possibilities that await them in the world of words.




My First Picture and Animal Sight Words by Marianne Curley

★★★★★ 4.7 out of 5
Language : English
File size : 11535 KB
Text-to-Speech : Enabled
Screen Reader : Supported
Enhanced typesetting : Enabled
Print length : 59 pages

Lending




: Enabled



How The Democrats Won Colorado And Why Republicans Everywhere Should Care

The Democrats' victory in Colorado in 2018 was a major upset. The state had been trending Republican for years, and no one expected the Democrats to win...



Intermediate Scales and Bowings for Violin First Position: A Comprehensive Guide for Aspiring Musicians

As you progress in your violin journey, mastering intermediate scales and bowings in first position becomes crucial for enhancing your...